Cat. No. BME100139



PRODUCT INFORMATION

Common Name AV-299, SCH 900105

Conjugate Unconjugated

Synonyms Hepatopoietin-A, SF, HPTA

Applications ELISA

Recommended

Dilutions

ELISA 1:5000-10000

Formulation & Reconstitution Lyophilized from sterile PBS, pH 7.4. Normally 5 % – 8% trehalose is added as protectants before lyophilization. Please see Certificate of Analysis

for specific instructions of reconstitution.

Host Species Humanized

IgG type lgG1 Reactivity Human **Target HGF Uniprot ID** P14210

Description Anti-HGF(ficlatuzumab biosimilar) mAb

Delivery In Stock

Store at -20°C to -80°C for 12 months in

lyophilized form. After reconstitution, if not intended for use within a month, aliquot and store Storage & Shipping

at -80°C (Avoid repeated freezing and thawing). Lyophilized antibodies are shipped at ambient

témperature.

Research grade biosimilar. Not for use in

Background therapeutic or diagnostic procedures for humans

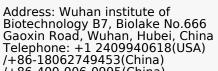
or animals.

Usage Research use only


> All DIMA recombinant antibodies are genuinely generated by DIMA Biotech. They are all under patent application. Any protein sequencing or reverse engineering attempt is prohibited. We are

DIMA Disclaimer

actively scrutinizing all patent application to ensure no IP infringement.



/+86-400-006-0995(China)





Anti-HGF(ficlatuzumab biosimilar) mAb ELISA

0.2 μg of Human HGF(1-728), hFc tagged protein per well

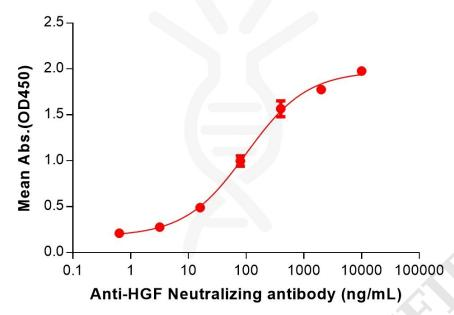


Figure 1. ELISA plate pre-coated by 2 μ g/mL (100 μ L/well) Human HGF(1-728) Protein, hFc Tag (PME101528) can bind Anti-HGF(ficlatuzumab biosimilar) mAb (BME100139) in a linear range of 16-2000 ng/mL. In order to specifically detect BME100139, mouse anti-human Fab-specific antibody was used as detection antibody.

Email: info@dimabio.com Website: www.dimabio.com

