

PRODUCT INFORMATION

Clone ID **DMC683 Target** TENM4

Synonyms Doc4; ETM5; ODZ4; ten-4; Ten-M4; TEN4; TNM4

Host Species Rabbit

Anti-TENM4 antibody(DMC683); IgG1 Chimeric Description

mAb **Delivery** In Stock **Uniprot ID** Q6N022

Rabbit/Human Fc chimeric IgG1 IgG type

Clonality Monoclonal Reactivity Human **Applications** Flow Cyt

Recommended

Storage & Shipping

Background

DIMA Disclaimer

Flow Cyt 1:100 **Dilutions**

Purified from cell culture supernatant by affinity **Purification**

chromatography

Lyophilized from sterile PBS, pH 7.4. Normally 5 % Formulation & - 8% trehalose is added as protectants before lyophilization. Please see Certificate of Analysis Reconstitution

for specific instructions of reconstitution. Store at -20°C to -80°C for 12 months in lyophilized form. After reconstitution, if not

intended for use within a month, aliquot and store

at -80°C (Avoid repeated freezing and thawing). Lyophilized proteins are shipped at ambient

témperature.

The protein encoded by this gene plays a role in establishing proper neuronal connectivity during development. Defects in this gene have been associated with hereditary essential tremor-5.

[provided by RefSeq; Oct 2016]

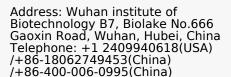
Usage Research use only

Conjugate Unconjugated

All DIMA recombinant antibodies are genuinely generated by DIMA Biotech. They are all under patent application. Any protein sequencing or reverse engineering attempt is prohibited. We are

actively scrutinizing all patent application to ensure no IP infringement.







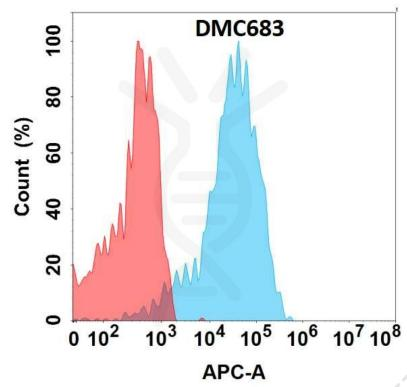


Figure 1. Flow cytometry analysis with Anti-TENM4(DMC683) on Expi293 cells transfected with human TENM4(Blue histogram) or Expi293 transfected with irrelevant protein (Red histogram).

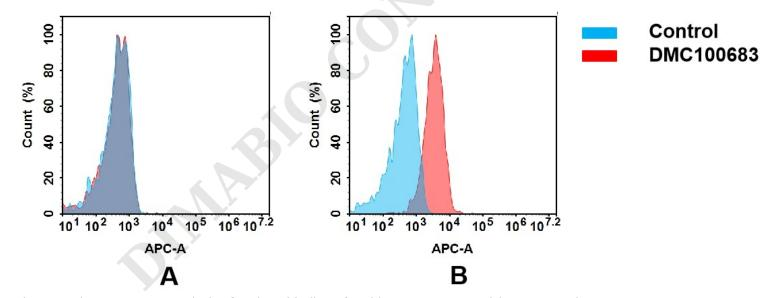


Figure 2. Flow cytometry analysis of antigen binding of anti-human TENM4 mAb(DMC100683). (A) DMC100683 does not bind to CHO-S cells that do not express TENM4. (B) A clear peak shift of DMC100683 was seen compared to the control when incubated with TENM4-expressing TT cells, indicating strong binding of DMC100683 to TENM4. Antibodies were incubated at 5 µg/mL.

Email: info@dimabio.com Website: www.dimabio.com

